

HOW TO ACCESS NASCOP SURVEILLANCE ELEARNING COURSES

To access the Surveillance eLearning courses, there are two steps:

- A. Logging into the learning site and
- B. Enrolling into your course of choice.

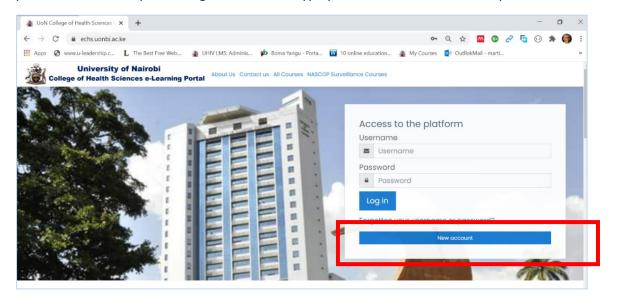
Here below are details of the two steps:

A. Register/Log in the learning site

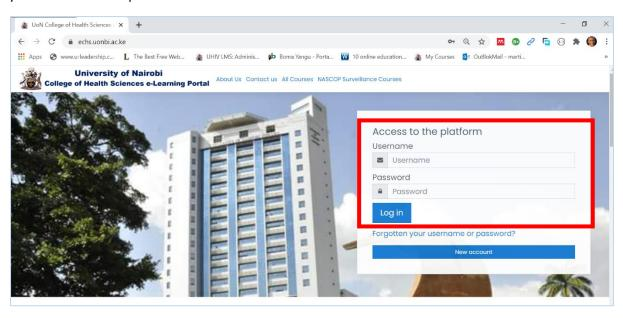
I. From your browser, open the learning site on https://ehealth.uonbi.ac.ke/ (you can click this link or type on your browser).



II. If you are new on this site, you will need to create a new account by clicking the button 'New Account'. You will create your own username and password as well as give profile details requested. An email will be sent to the email address you provide for you to confirm your account before proceeding, so be keen to type your email address accurately.



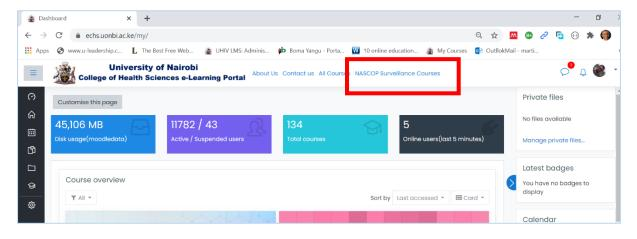
III. If you already have an account on the https://ehealth.uonbi.ac.ke learning site, log in using your username and password



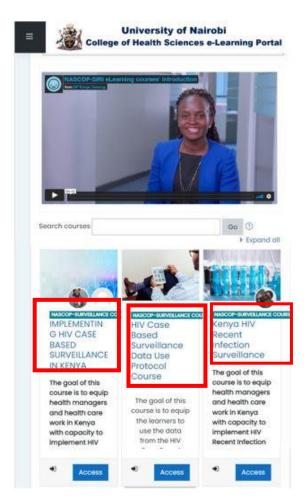
IV. If you forgot your password, use the <u>forgot username/password link</u>, appearing just below the Login button.

B. Enrolling to the course

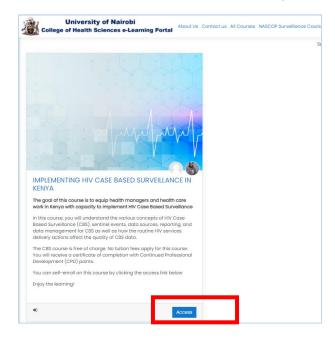
I. Once you are logged in, click the link 'NASCOP Surveillance Courses'.



II. You should see a video of broad introduction for NASCOP SIRI courses. **Scroll** below the video to see the course you want to enroll into.



III. Click on the 'Access' button to enroll into any of the courses.



IV. Once inside the course, read through the instructions and learn sequentially - from left-most course tab (Introduction) to the last tab (Post Course Survey). Remember that **learning** is **sequential**. E.g. you have to *Consent* before accessing *Pre-Course survey*. Introduction Consent Learning Instructions Support Group Pre-Course Survey Pre-Test Module One Module Two Consent About HIV Case Based Surveillance (CBS) Course Learning Instructions The goal of this course is to equip health managers and health care workers in Kenya with the capacity to implement HIV Case Based Surveillance. Further, this course aims to elaborate on their different roles and Support Group $\\ \text{responsibilities in supporting the MOH in implementation of CBS within the country, and finally, how to use CBS } \\ \\$ data for program improvement and public health response. Pre-Course Survey The CBS course is free of charge. You will receive a certificate of completion with 10 Continued Professional Pre-Test Development (CPD) points. The CBS course is developed by the Research and Implementation (SIRI) unit at the National AIDS and STI Module One Control Programme (NASCOP) in the Ministry of Health, Kenya with technical support from Global Programs for Research and Training, an affiliate of the University of California San Francisco (UCSF) and with funding from the Module Two Centers for Disease Control (CDC)-Kenya. Module Three Click on the button below to watch the introductory video. ► Introductory Video

You now should be able to learn through the course until completion. In case of any challenges, contact the helpline number 0799 487244 or write to nascoptraining.ke@ucglobalprograms.org

NASCOP Surveillance eLearning Support Team.

Module Five

Post-Test











Your progress